DATA SHEET 5 FRAME PLUNGER PUMPS



Special Brass Model:

310BQ



Model 310BQ Shown (Rails and Shaft Protector Sold Seperately)

SPECIFICATIONS	U.S. Measure	Metric Measure				
Flow	4.0 gpm	15 lpm				
Pressure Range	100 to 2200 psi	6.9 to 152 bar				
Pump RPM*	950 rpm	950 rpm				
Inlet Pressure Range	-5 to 60 psi	-0.35 to 4 bar				
Std. Liquid Temperature	160°F	71°C				
Above 130°F call Cat Pumps for inlet conditions and elastomer recommendations.						
Stroke	0.709"	18 mm				
Bore	0.787"	20 mm				
Crankcase Capacity	18 oz.	0.55 l				
Inlet Ports (2)	1/2" NPT(F)	1/2" NPT(F)				
Discharge Ports (2)	3/8" NPT(F)	3/8" NPT(F)				
Shaft Diameter	0.787"	20 mm				
Weight	19.8 lbs.	9 kg				
Dimensions	11.73 x 10.0 x 5.24"	298 x 254 x 133 mm				

^{*}Pump minimum is 100 RPM.

FEATURES

- Triplex design offers high efficiency and low pulsation.
- Durable high pressure seals are lubricated and cooled by pumped liquid.
- Pre-set Lo-Pressure Seals provide secondary protection against external leaks and require no packing adjustment.
- "Q" option is designed for applications where a reduced sound level is desirable.

ALTERNATE SPECIFICATIONS	U.S. Measure	Metric Measure		
Flow	5.0 gpm	19 lpm		
Pressure Range	100 to 1500 psi	6.9 to 103 bar		
Pump RPM*	1190 rpm	1190 rpm		
*D :- 100 DDM				

^{*}Pump minimum is 100 RPM.

ELECTRIC HORSEPOWER REQUIREMENTS

MODEL	FLO	FLOW		PRESSURE				RPM
			psi 1200	psi 1500	psi 1800	psi 2000	psi 2200	
	U.S. gpm	lpm	bar 82	bar 103	bar 124	bar 138	bar 152	
310BQ	4.0	15	3.3	4.1	5.0	5.5	6.0	950
Alternate	5.0	19	4.1	5.1	N/A	N/A	N/A	1190

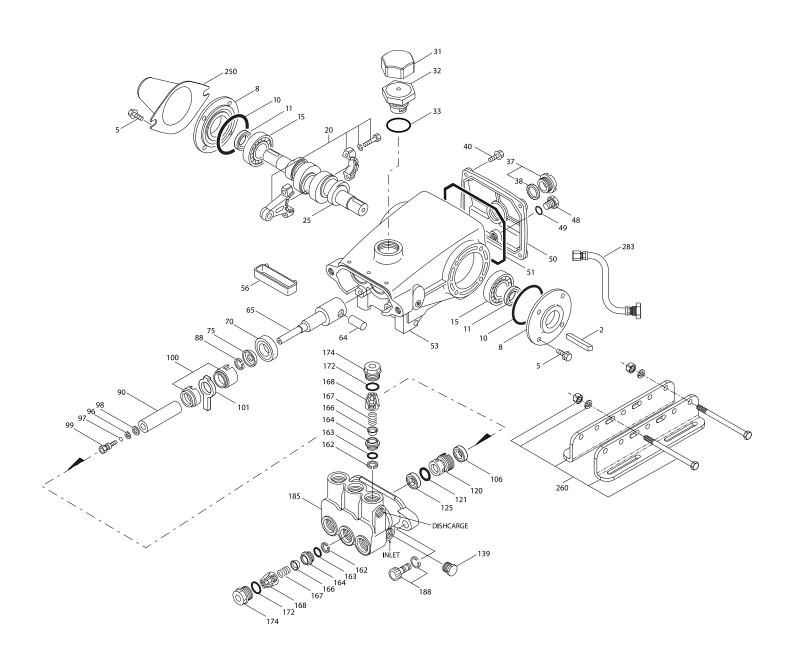
DETERMINING Rated gpm "Desired" gpm THE PUMP R.P.M. "Desired" rpm Rated rpm **DETERMINING** Нр gpm x psi (Electric Brake) THE REQUIRED H.P. 1460 **DETERMINING** Motor Pulley O.D. Pump Pulley O.D. **MOTOR PULLEY SIZE** Pump rpm Motor rpm

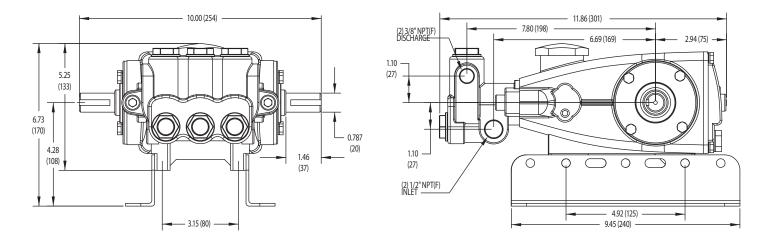
See complete Drive Packages [Includes: pulleys, belts, hubs, key] Tech Bulletin 003. Refer to pump **Service Manual** for repair procedure and additional technical information.

PARTS LIST


ITEM	PART NUMBERS	MATL	DESCRIPTION	QTY
2	30057	STL STCP R	Key (M6x6x25)	1
5 8	125824 43344	AL	Screw, HHC, Sems (M6x16) Cover, Bearing	8 2
10	43343	NBR	O-Ring, Bearing Cover - 70D	2
11	43222	NBR	Seal, Oil, Crankshaft	2
15	127472	STL	Bearing, Ball	2
20	45883	HS	Rod, Connecting Assy [09/05]	3
25	43342	FCM	Crankshaft, Dual End - M18	<u></u>
31	828710	FCIVI	Protector, Oil Cap w/Foam Gasket	1
32	43211	ABS	Cap, Oil Filler	
33	14177	NBR	O-Ring, Filler Cap - 70D	1
37	92241	INDIN	Gauge, Oil, Bubble w/Gasket	1
38	44428	NBR	Gasket, Flat, Oil Gauge - 80D	1
40	126541	STCP R	Screw, HHC, Sems (M6x20)	4
48	25625	STCP	Plug, Drain (1/4"x19 BSP)	1
49	23170	NBR	O-Ring, Drain Plug - 70D	1
50	48772	AL	Cover, Rear [10/01] (See Tech Bulletin 090)	<u>'</u> 1
			, ,	
51	48773	NBR	O-Ring, Rear Cover [10/01] (See Tech Bulletin 090)	1
53	48769	AL	Crankcase [05/02] (See Tech Bulletin 090)	1
56	43355	POP	Pan, Oil	1
64	43351	CM	Pin, Crosshead	3
65	43365	ZZCP	Rod, Plunger	3
70	43228	NBR	Seal, Oil, Crankcase	3
75	43328	<u>S</u>	Slinger, Barrier	3
88	45697	S	Washer, Keyhole (M18 x 10)	3
90	43367	CC	Plunger (M20x72)	3
96	43235	PTFE	Back-up-Ring, Plunger Retainer	3
97	17399	NBR	O-Ring, Plunger Retainer - 80D	3
98	45891	CU	Gasket	3
99	104360	S	Retainer, Plunger w/Stud	3
100	45688	PVDF	Retainer, Seal, 2-Pc [04/06] (See Tech Bulletin 105)	3
101	43302		Wick, Long Tab	3
106	132277	NBR	Seal, LPS	3
120	45679	BB	Case, Seal	3
121	14200	NBR	O-Ring, Seal Case - 70D	3
125	833824	SNG	Seal, HPS	3
139	22179	BBCP	Plug, Inlet [1/2" NPT(M)]	1
162	48361	D	Back-up-Ring, Seat	6
163	43358	NBR	O-Ring, Seat - 70D	6
164	43725	S	Seat	6
166	43723	S	Valve	6
167	43750	S	Spring, Valve	6
168	44565	PVDF	Retainer, Valve Spring	6
172	17615	NBR	O-Ring, Valve Plug - 75D	6
174	43849	BBCP	Plug, Valve	6
185	49721	SBCP	Head, Manifold	1
188	126520	STCP R	Screw, HSH, Sems (M10x35)	2
250	118672	STCP	Protector, Shaft	1
255	30243	STZP	Mount, Direct	1
260	30611	STZP	Mounting, Angle Rail	1
265	30659	_	Mount, Assy (Inclds: 30611, 30633, 118672)	1
270	30633	STL	Assy, Pulley & Key (Inclds: 30058, 30057)	1
275	30944	STL	Assy, Hub & Key (Inclds: 30057, 30945)	1
283	34334	_	Kit, Oil Drain (3/8" x 24") (See Individual Data Sheet)	1
	76334	_	Kit, Oil Indicator, (3/8" x 24) (See Individual Data Sheet)	1
300	76277	NBR	Kit, Seal (Inclds: 97, 101, 106, 121, 125)	1
310	30821	NBR	Kit, Valve, Preassembled (Inclds: 162-164, 166-168, 172)	2
350 350	30696	STZP	Plier, Reverse	1
351	33004	STZP	Socket, Seal Case (1/2" Drive)	1
ارر	JJ00 4	JILF	Johney Jean Case (1/2 Drive)	1

EXPLODED VIEW





Model 310BO



- Special concentric, high-density, polished, solid ceramic **plungers** provide a true wear surface and extended seal life.
- 2. Manifolds are a high tensile strength forged brass or special brass for long life, continuous duty and compatibility.
- 3. 100% wet seal design adds to service life by allowing pumped liquids to cool and lubricate on both sides.
- **4.** Stainless steel **valves**, **seats and springs** provide corrosion-resistance, ultimate seating and extended life.
- Specially formulated, Cat Pumps exclusive, Hi-Pressure Seals offer unmatched performance and seal life.

△ CAUTIONS AND WARNINGS

All High Pressure Systems require a primary pressure regulating device (i.e. regulator, unloader) and a secondary pressure relief device (i.e. pop-off valve, relief valve). Failure to install such relief devices could result in personal injury or damage to pump or property. Cat Pumps does not assume any liability or responsibility for the operation of a customer's high pressure system.

Read all CAUTIONS and WARNINGS before commencing service or operation of any high pressure system. The CAUTIONS and WARNINGS are included in each service manual and with each Accessory Data sheet. CAUTIONS and WARNINGS can also be viewed online at www.catpumps.com/cautions-warnings or can be requested directly from Cat Pumps.

WARRANTY

View the Limited Warranty on-line at www.catpumps.com/warranty.



CAT PUMPS

1681 - 94TH LANE N.E. MINNEAPOLIS, MN 55449-4324 PHONE (763) 780-5440 — FAX (763) 780-2958 e-mail: techsupport@catpumps.com www.catpumps.com